METHODS



Baked Cheese Stick: Analysis of Nutrient Content and Halal Authentication

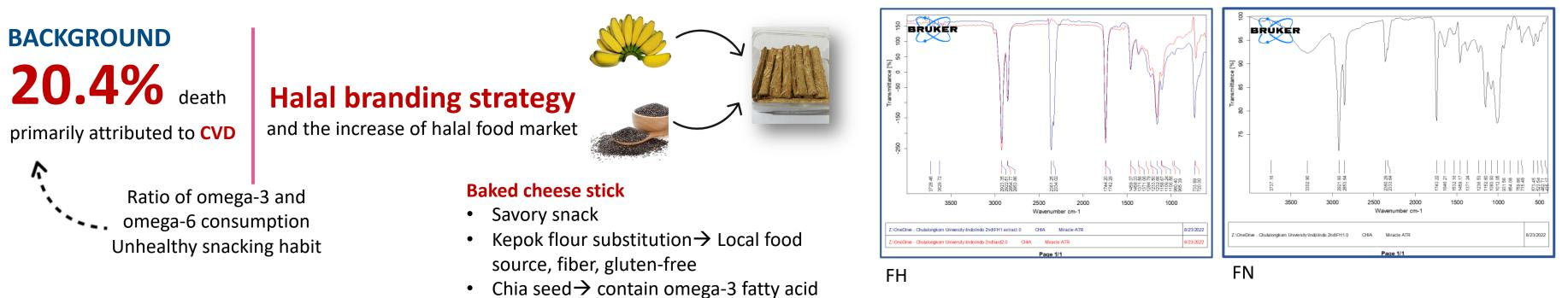
Mira Sofyaningsih¹, Imas Arumsari¹, Ony Linda², Winai Dahlan³, Pornpimol Mahamad³, Uarna Nungarlee³, Najwa Yanya Santiworakun³, Acharee Suksuwan³, Arnakorn Ruangprach³

¹Nutrition Study Program, Faculty of Health Sciences, Universitas Muhammadiyah Prof. DR. Hamka, Jakarta, Indonesia ²Public Health Study Program, Faculty of Health Sciences, Universitas Muhammadiyah Prof. DR. Hamka, Jakarta, Indonesia ³The Halal Science Center Chulalongkorn University, Bangkok, Thailand

ABSTRACT

Halal food market is increasing in the past decades which eventually leads to the halal as a food branding in the marketing strategy. One of the issues of halal authentication in the bakery product industry is the potential adulteration of the butter from lard. This study aims to investigate the halal status as well as nutritional aspects of baked cheese stick fortified with chia seed flour (Salvia hispanica). As for the halal authentication, the butter with halal and non-halal logo were compared in this study. For the nutritional aspects, this study identified the content of essential fatty acids as well as the trans fat. The fatty acid profile was analysed using GC (Gas Chromatography) and FT-IR (Fourier-Transform Infrared Spectroscopy). Principal Component Analysis (PCA) was applied for data interpretation. From the GC analysis, it was found that the most abundant fatty acid in margarine and butter sample are palmitic acid (C16:0) and oleic acid (C18:1cis). The chia seed flour consists of linolenic acid (C18:3n3) and linoleic acid (C18:2cis). The findings also showed that the baked cheese stick also contain slight amount of linolenic acid showed by both GC and FT-IR. The result from FT-IR showed that further confirmation to identify the peak at wavelength 668.1 cm-1 and 2950–2990 cm-1. No trans fatty acid detected in the products. From the result of the 3D PCA score plot, it could be shown that there is grouping between the samples with a Q2 coefficient value of 0.411. Halal logo butter is grouped with non-halal logo butter, and neither of them is grouped with lard oil. Untreated baked cheese stick (without chia seed flour) is grouped with the both treated baked cheese stick (added with: 1) chia seed flour and halal logo butter; 2) chia seed flour and non-halal logo butter) and all baked cheese sticks are not in the same group with lard oil. The originality and value of this research lie in the holistic approach to halal authentication for bakery products. More research with a greater number of samples—including butter with lard —is necessary to confirm these results.

Keywords: chia seed flour; fatty acid; halal authentication



This study aims to analyze fatty acid profile of developed baked cheese stick product fortified with chia seed flour (Salvia hispanica).

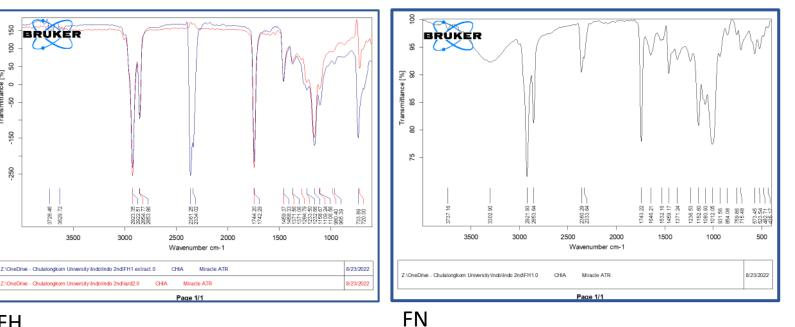
Ingredients: Mocaf flour, Banana flour, Tapioca flour, chia seed flour, edam cheese, parmesan cheese, margarine, butter, low fat milk, baking powder

RESULTS AND DISCUSSION

Table 1. Fatty acid composition of lard and sample

Fatty acid	
C4:0	
C6:0	
Caprylic acid (C8:0)	
Capric acid (C10:0)	
Lauric acid (C12:0)	
Miristic	acid
(C14:0)	
Myristoleinic	acid
(C14:1)	
C16:0	
C16:1	
C17:0	
C18:0	
C18:1cis	
C18:2cis	
C18:3n3	
C20:0	
C20:1	
EC Chases stick (cont	

GC and FT-IR.



products.





baked cheese stick

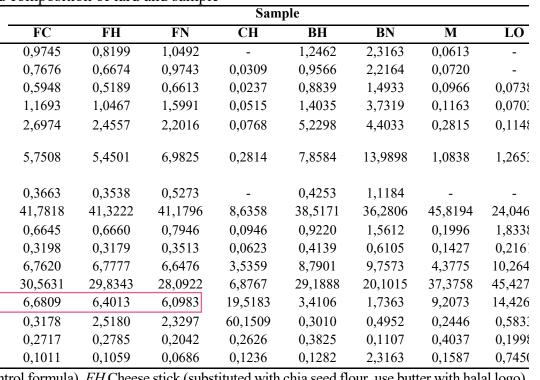
Gas chromarography (GC) using a flame ionization detector

Fatty acid analysis

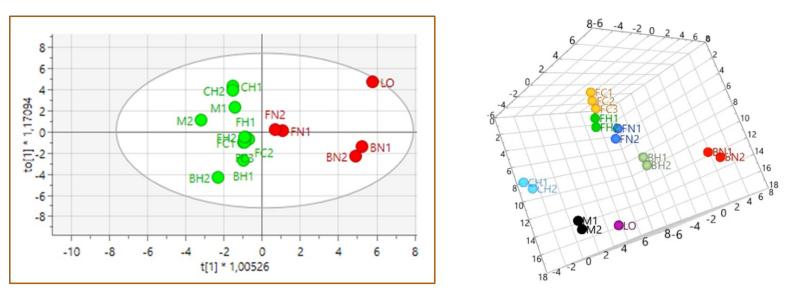
FTIR Measurement

FTIR spectrometer equipped with a detector of deuterated triglycine sulphate (DTGS) and KBr beam splitter.

Principal Component Analysis (PCA) was applied for data interpretation.



FC Cheese stick (control formula), FH Cheese stick (substituted with chia seed flour, use butter with halal logo), FN Cheese stick (substituted with chia seed flour, use butter without halal logo), CH (chia seed flour), BH (butter with halal logo), BN (butter without halal logo), M (margarine), LO (lard oil)



3D PCA score plot (Q2 coefficient value of 0.411) and OPLS-DA with Q2 coefficient value 0,716

Grouping between the samples. BH is grouped with BN, neither of them is grouped with LO. FC is grouped with FH and FN. All baked cheese sticks are not in the same group with LO.

Most abundant fatty acid in margarine and butter sample are palmitic acid (C16:0) and oleic acid (C18:1cis). The chia seed flour consists of linolenic acid (C18:3n3) and linoleic acid (C18:2cis). The findings also showed that the baked cheese stick also contain slight amount of linolenic acid showed by both

The result from FT-IR showed that further confirmation to identify the peak at wavelength 668.1 cm-1 and 2950–2990 cm-1. No trans fatty acid detected in the

- 1. Almoraie, N. M., Saqaan, R., Alharthi, R., Alamoudi, A., Badh, L., & Shatwan, I. M. (2021). Snacking patterns throughout the life span: potential implications on health. Nutrition Research, 91, 81-94.
- 2. Benes, L. B., Bassi, N. S., Kalot, M. A., & Davidson, M. H. (2018). Evolution of omega-3 fatty acid therapy and current and future role in the management of dyslipidemia. Cardiology clinics, 36(2), 277-285.
- Cholewski, M., Tomczykowa, M., & Tomczyk, M. (2018). A comprehensive review of chemistry, sources and bioavailability of omega-3 fatty acids. Nutrients, 10(11), 1662.
- 4. Danish, M., & Nizami, M. (2019). Complete fatty acid analysis data of flaxseed oil using GC-FID method. Data in brief, 23.
- ISLANDSUN INDONESIA. (2022). Snack Industry Growth Trends in Indonesia. Retrieved October 25 from https://islandsunindonesia.com/snack-industry-growth-trends-in-indonesia/
- 6. Jin, F., Nieman, D. C., Sha, W., Xie, G., Qiu, Y., & Jia, W. (2012). Supplementation of milled chia seeds increases plasma ALA and EPA in postmenopausal women. Plant foods for human nutrition, 67(2), 105-110.
- 7. Mujar, N. A. h., & Hassan, N. (2014). The economics of halal industry. Skudai: Universiti Teknologi
- 8. Nawawi, M. S. A. M., Abu-Hussin, M. F., Faid, M. S., Pauzi, N., Man, S., & Sabri, N. M. (2019). The emergence of halal food industry in non-Muslim countries: a case study of Thailand. Journal of Islamic Marketing
- 9. Souza, A. L., Martinez, F. P., Ferreira, S. B., & Kaiser, C. R. (2017). A complete evaluation of thermal and oxidative stability of chia oil. Journal of Thermal Analysis and Calorimetry, 130(3), 1307-1315.
- 10. Stein, R., Ferrari, F., & Scolari, F. (2019). Genetics, dyslipidemia, and cardiovascular disease: new insights. Current cardiology reports, 21(8), 1-12.
- 11. Tylewicz, U., Nowacka, M., Rybak, K., Drozdzal, K., Dalla Rosa, M., & Mozzon, M. (2020). Design of healthy snack based on kiwifruit. Molecules, 25(14), 3309.
- 12. World Health Organization. (2022). Noncommunicable diseases. Retrieved October 15 from https://www.who.int/news-room/fact-sheets/detail/noncommunicable-diseases

Statistical analysis