# Omega: Jurnal Fisika dan Pendidikan Fisika (Journal of Physics and Physics Education)

Vol 5, No 1 (2019)

Integration of Ocean Literacy into Physics Learning Purwoko Haryadi Santoso	1
The Potential of Gamification in Developing Pre-Service Physics Teachers' Critical and Creative Thinking Skills	7
Saprudin, Liliasari, Ary Setijadi Prihatmanto, Andhy Setiawan	
Synthesis and Characterization of Electrochemical Properties of Manganese Ferrite Nanoparticles (MnFe <sub>2</sub> O <sub>4</sub> ) from Iron	
Sadang Husain, Muhammad Irfansyah, Agus Riyanto, Sugianto Arjo	
Microwave Absorbing Properties of Polycrystalline La0.67Sr0.33MnO3 Wahyu Dian Laksanawati, Feli Cianda Adrin Burhendi, Acep Kusdiwelirawan	20
Simulation of Radiation Calculation of Black Body by Using the Interpolation Method Feli Cianda Adrin Burhendi, Rizky Dwi Siswanto, Wahyu Dian Laksanawati	23

! omega

# Omega: Jurnal Fisika dan Pendidikan Fisika

(Journal of Physics and Physics Education)

Vol 5, No 1 (2019)

Integration of Ocean Literacy into Physics Learning Purwoko Haryadi Santoso	1
The Potential of Gamification in Developing Pre-Service Physics Teachers' Critical and Creative Thinking Skills	7
Saprudin, Liliasari, Ary Setijadi Prihatmanto, Andhy Setiawan	
Synthesis and Characterization of Electrochemical Properties of Manganese Ferrite Nanoparticles (MnFe <sub>2</sub> O <sub>4</sub> ) from Iron	
Microwave Absorbing Properties of Polycrystalline La0.67Sr0.33MnO3 Wahyu Dian Laksanawati, Feli Cianda Adrin Burhendi, Acep Kusdiwelirawan	20
Simulation of Radiation Calculation of Black Body by Using the Interpolation Method Feli Cianda Adrin Burhendi, Rizky Dwi Siswanto, Wahyu Dian Laksanawati	23

! omega

ISSN: 2443-2911

Omega: Jurnal Fisika dan Pendidikan Fisika (Journal of Physics and Physics Education) Vol 5, No 1 (2019)

Editor-In-Chief	Mirza Nur Hidayat
Reviewer	Dr. Ariadne L. Juwono (UI) Dr. Akhiruddin Maddu (IPB) Dr. Goib Wiranto (LIPI) Dr. Sunaryo (UNJ) Dr. A. Kusdiwelirawan (UHAMKA)
Editors	Imas Ratna Ermawaty Liszulfah Roza Sugianto Wahyu Dian Laksanawati
Address	Sekretariat Omega: Jurnal Fisika dan Pendidikan Fisika Program Studi Pendidikan Fisika Gedung C Lt. 2 Kampus FKIP Universitas Muhammadiyah Prof. DR. HAMKA Jl. Tanah Merdeka, Pasar Rebo, Jakarta
Homepage	http://omega.uhamka.ac.id/
Email	omega@uhamka.ac.id

ISSN: 2443-2911

Omega: Jurnal Fisika dan Pendidikan Fisika (Journal of Physics and Physics Education) Vol 5, No 1 (2019)

#### **Editorial Preface**

Bismi-Ilāhi ar-raḥmāni ar-raḥīmi

We are pleased to present the latest issue of Omega: Jurnal Fisika dan Pendidikan Fisika (Journal of Physics and Physics Education) Vol 5 No 1 (2019), which is the first issue published in 2019 by Program Studi Pendidikan Fisika, Universitas Muhammadiyah Prof. DR. HAMKA.

We also proud to announce that this is the first issue since we get an accreditation from RISTEKDIKTI (Decree No: 14/E/KPT/2019).

There are five manuscripts in this issue, two manuscripts in physics education and three manuscripts in physics. Specifically, the presented articles in physics education are about: ocean literacy into physics learning; and the gamificaton. In physics topic, the manuscripts are on manganese ferrite nanoparticles; microwave absorbing of polycrystalline; and simulation of radiation calculation of black body.

Last but not the least, we would like to thank all authors, the reviewers for their thoughtful review of the manuscript, and all of the editorial team members.

Editor-In-Chief

Accredited by RISTEKDIKTI, Decree No: 14/E/KPT/2019

Omega: Jurnal Fisika dan Pendidikan Fisika **5** (1), 20 - 22 (2019) (Journal of Physics and Physics Education)

#### Microwave Absorbing Properties of Polycrystalline La<sub>0.67</sub>Sr<sub>0.33</sub>MnO<sub>3</sub>

Wahyu Dian Laksanawati<sup>-</sup>, Feli Cianda Adrin Burhendi, Acep Kusdiwelirawan

Physics Education Study Programme, Universitas Muhammadiyah Prof. DR. HAMKA JI. Tanah Merdeka, Pasar Rebo, Jakarta 13830, Indonesia

(Received 12 Februari 2019; published 6 July 2019)

#### Abstract

Sample  $La_{0.67}Sr_{0.33}MnO_3$  has been successfully synthesized by sol gel method shown by the results of XRD formed a single phase with rhombohedral crystal structure. The results of SEM showed particles are agglomerated yet functional groups Mn - O - Mn has been formed based on the results of FTIR. The ability of the sample to absorb the microwaves still lower that the value of reflection loss obtained at -26.05 dB.

& 2019 The Authors. Published by Pendidikan Fisika UHAMKA

Keywords: polycrystalline La<sub>0.67</sub>Sr<sub>0.33</sub>MnO<sub>3</sub>, sol gel method, microwave absorbing

DOI: 10.31758/OmegaJPhysPhysEduc.v5i1.20

<sup>K</sup>Corresponding author. E-mail address: winamovic@yahoo.com

## Introduction

The microwaves in the range of 1 - 20 GHz is currently being increasingly used in public for example on the radar, wireless telecommunication systems, local area networks (LANs), and various other telecommunications equipment [1]. On the one hand, these developments make it easier to live a modern society, but on the other hand can cause various social problems such as increased electromagnetic interference (EMI) and disruption of security systems on the aircraft [2], hence the importance of material that can absorb microwaves with a frequency range 8 12-GHz with criteria havehigh resistivity and low magnetic properties [2, 3]. In this case, the metal magnetic such as material La0.67Sr0.33MnO3 allows it to be used as the EM- wave absorber.

#### Methods

Polycrystalline La<sub>0.67</sub>Sr<sub>0.33</sub>MnO<sub>3</sub> powder was

synthesized using sol gel methods with nitrat precursors  $La(NO_3)_3$ ,  $Sr(NO_3)_2$ ,  $Mn(NO_3)_2 \cdot 4 H_2O$ ,  $Ni(NO_3)_2 \ 6 H_2O$  and citric acid used as fuel in chemical process. First, precursor materials dissolved in aquabidest, then we mix all of the solution with a magnetic stirring bar at a constant speed of 350 rpm.

Then, raised the temperature to 80 degrees Celsius and kept the temperature remains constant until the process ends. When the solution temperature had reached 80 degrees Celsius, add citric acid which has been dissolved into aquabidest then measure its pH. Reaction of sol gel in the literature to occur when the pH close to 7, we therefore add ammonia solution to raise the pH to approximately 7 after PH approached 7, the solution thickens, the temperature and the speed of magnetic bar is kept constant until the composition of the water is reduced [4].

When the composition of the water is reduced and magnetic spin bar can no longer, then we en-ter the glass beaker in the oven with a temperature

of 100 degrees Celsius, which aims to eliminate water composition. After that, we remove the samples that had dried from the glass beaker and then we heat into the furnace at a temperature of 550 degrees Celsius to remove nitrate and citrate. In this process expands the sample obtained and dark gray color sample pulverized with a mortar, then put in crusible and reheated to a temperature of 850 degrees Celsius to remove remaining impurities. Samples generated in the form of black powder, then the sample is characterized crystal structure with X- Ray Di4raction, see the sample morphology using SEM, and views of functional groups Mn - O- Mnwith FTIR, and to determine the nature of the absorbance of the microwave using Vector Network Analyzer.

#### Results

Polycrystalline sample with chemical formulation  $La_{0.67}Sr_{0.33}MnO_3$  has report the crystallite structure is single phase with characterization by Xray di4raction were shown in Figure 1. Refinement has result that crystallite size of  $La_{0.67}Sr_{0.33}MnO_3$ is 33.55 nm with crystallite system rombohedral.

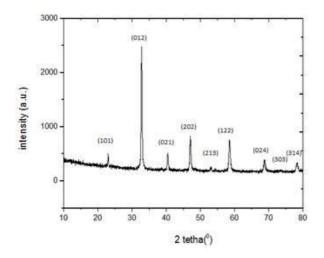


Figure 1: XRD pattern of La<sub>0.67</sub>Sr<sub>0.33</sub>MnO<sub>3</sub>

Then we observe the morphology of the sample with two-dimensional images of the SEM as shown in Figure 2. SEM results show that the particlesare mutually agglomerated powder sample so it is difficult to determine the particles intact. In thisSEM results obtained particle size of the sample is still in the micro scale.

Then we'll see if the Mn - O - Mn is formed on the sample as shown in Figure 3. Sampel  $La_{0.67}Sr_{0.33}MnO_3$  has been characterization with Fourier Transform Infrared with range of wave number from 450 to 4000 cm<sup>-1</sup>. The FTIR pattern show to us that the Mn - O - Mn bounded has absorp infrared at wave number 676,32 cm<sup>-1</sup> were shown in Figure 2 and the dominant peak at wave number  $3750 \text{ cm}^{-1}$  caused the hidroxy compound in sampel  $La_{0.67}Sr_{0.33}MnO_3$  and then we also see the nature of the absorbance of the sample in Figure 4.




Figure 2: SEM image of La<sub>0.67</sub>Sr<sub>0.33</sub>MnO<sub>3</sub>

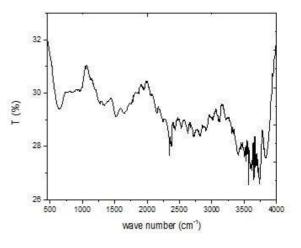


Figure 3: FTIR spectra of La<sub>0.67</sub>Sr<sub>0.33</sub>MnO<sub>3</sub>

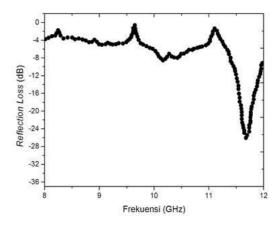


Figure 4: Frequency dependence of the microwave reflection loss sample  $La_{0.67}Sr_{0.33}MnO_3$ 

The microwave absorbing properties of sampel  $La_{0.67}Sr_{0.33}MnO_3$  characterized by Vector Network Analyzer with range frequency 8-12 GHz, pattern of absorption show that the maximum reflection loss of sample is -26.05 dB at frequency 11.67 GHz.

## Conclusion

Sample La<sub>0.67</sub>Sr<sub>0.33</sub>MnO<sub>3</sub> has been successfully synthesized by sol gel method shown by the results of XRD formed a single phase with rhombohedral crystal structure. The results of SEM showed particles are agglomerated yet functional groups Mn – O– Mn has been formed based on the results of FTIR. The ability of the sample to absorb the microwaves still lower that the value of reflection loss obtained at -26.05 dB.

#### References

- K. Zhou, H. Xia, K. Huang, L. Deng, D. Wang, Y. Zhou, and S. Gao, The microwave absorption properties of La<sub>0.8</sub>Sr<sub>0.2</sub>Mn<sub>1-y</sub>Fe<sub>y</sub>O<sub>3</sub> nanocrystalline powders in the frequency range 2 – 18 GHz, Phys. B Elsevier **404**, 175-179 (2009).
- [2] D. I. Kim, Developments of new EM wave absorbers, Int. Symp. Electr. Electron. Eng. 1, 23-29 (2005).
- [3] Y. L. Cheng, J. M. Dai, D. J. Wu, and Y. P. Sun, Electromagnetic and microwave absorption properties of carbonyl iron La<sub>0.6</sub>Sr<sub>0.4</sub>MnO<sub>3</sub> composites, J. Magn. Magn. Mater. **322**, 97-101 (2010).
- [4] S. Ravi and A. Karthikeyan, Nanoparticles synthesized with modified sol-gel route, Phys. Procedia 54, 45-54 (2014).